

# **Lithium Deep Cycle Battery**



# DEL-LFP12V100BT



### **General Features**

ELiVATE Lithium batteries stand out as the pinnacle of cuttingedge energy storage solutions, offering unparalleled advantages making them the best choice for a multitude of applications.

#### Benefits

- Lithium ion phosphate (LiFePO4) chemistry, renown for its inherent stability and resistance to thermal events.
- **Exceptional lifespan** enabling an increased number of charge/discharge cycles without significant degradation.
- **High energy density** to pack more power, ensuring extended runtime for various devices and applications.
- Around 50% lighter than the lead-acid replacement.
- **Rapid charging** capabilities make them ideal for fast paced lifestyles and reduced downtime.
- **Environmentally friendly** chemistry aligns with sustainable values, making them the ethical choice.
- Low self discharge rate ensures consistence performance of extended periods of stage.
- Internal Battery Management System to ensure the cells remains protected and balanced.
- **Bluetooth enabled** to allow all the information you need at your fingertips.
- **Certified** and tested to international standards UN38.3, UL1642 + more.



## Applications

- Caravan
- Boating
- 4WD and leisure
- Solar
- Backup power
- Electric vehicles

## **Electrical Specifications**

Nominal Voltage	12.8V	
Nominal Capacity	100Ah (C5)	
Nominal Energy	1280Wh	
Internal Impedance $\leq 30 m \Omega$		

Series / Parallel Modules - 4S & 4P

## Mechanical Specifications

Dimensions (L x W x H) ± 3mm 260mm x 168mm x 212mm

Weight 11.2kg

Terminal Type M8 threaded hole

Case Material ABS

Cell Type/Chemistry Cylindrical – LiFePO4

## **Charge Specifications**

Recommended Charge Voltage 14.4±0.15V

Charge Algorithm LiFePO4 Lithium

Recommended Charge Current ≤ 50A

## Discharge Specifications

Recommended Current ≤ 50A

Maximum Continuous Discharge Current 100A (≤20min) Standard Cutoff Voltage 10V

## Temperature Specifications

Charge Temperature 0C – 45C

Discharge Temperature -20C - 60C

Storage Temperature 0C – 40C

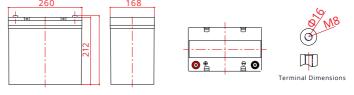
Optimal Storage Temperature 15C – 25C

Bluetooth Specifications

iPhone App Store

Android Google Play Store

Dimension: 260(L)×168(W) ×212(H) Unit: mm



For warranty terms & conditons, visit www.deltecbatteries.com.au

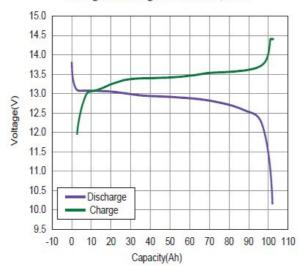
PERFORMANCE WHEN IT COUNTS



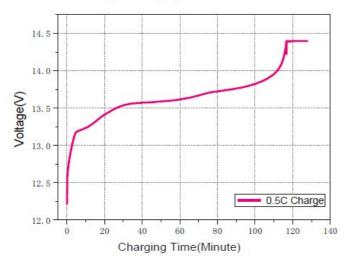
Lithium Deep Cycle Battery

DELTER

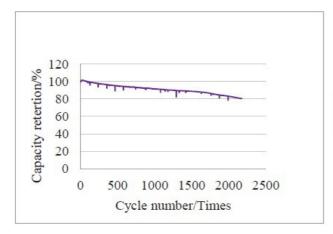




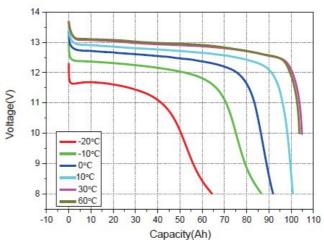
Voltage & Charging Time Curve, 0.5C, 25°C



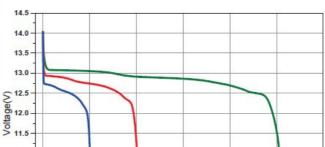
Cycles & Capacity Retention Rate, 0.2C



Discharge Curves at Different Temperature

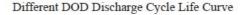


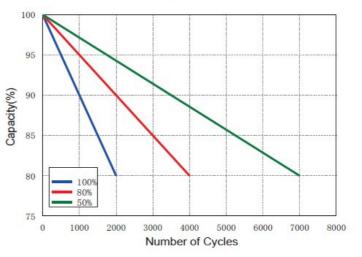
For warranty terms & conditions, visit www.deltecbatteries.com.au



Different Rate Discharge Time& Voltage Curve, 25°C

11.0 10.5 10.0 9.5 0 60 120 180 240 300 360 Discharge Time(Minutes)





# **PERFORMANCE WHEN IT COUNTS**